Phase equilibria in the $Tl_2S-HgS-SnS_2$ system at 520 K and crystal structure of Tl_2HgSnS_4

Lyudmyla PISKACH¹, Mariya MOZOLYUK¹, Anatoliy FEDORCHUK², Ivan OLEKSEYUK¹, Oleg PARASYUK¹*

¹ Department of Inorganic and Physical Chemistry, Eastern European National University, Voli Ave. 13, 43025 Lutsk, Ukraine

² Department of Inorganic and Organic Chemistry, Lviv National University of Veterinary Medicine and Biotechnologies, Pekarska St. 50, 79010 Lviv, Ukraine

* Corresponding author. Tel.: +380-332-249907; e-mail: parasyuk.oleg@eenu.edu.ua

Received December 16, 2017; accepted December 27, 2017; available on-line April 1, 2018

The phase equilibria in the quasi-ternary system Tl_2S -HgS-SnS₂ at 520 K were investigated by X-ray diffraction. The isothermal section of the system at 520 K was constructed. One quaternary compound, Tl_2 HgSnS₄, was found at this temperature. Tl_2 HgSnS₄ crystallizes in a tetragonal structure, non-centrosymmetric space group *I*-42*m*, unit cell parameters *a* = 7.8571(6) Å, *c* = 6.6989(7) Å, *V* = 413.5(1) Å³.

Thallium chalcogenides / Crystal structure / Phase diagram / Isothermal section / X-ray diffraction

Introduction

Quaternary compounds that form in the quasi-ternary systems $A_2^{I}X - B^{II}X - D^{IV}X_2$ (where $A^{I} = Cu$, Ag; $B^{II} = Zn, Cd, Hg; D^{IV} = Si, Ge, Sn; X = S, Se, Te)$ are known for seven different ratios of the components [1]. Most common are the compounds of equimolar composition of all three components, described by the formula $A_{2}^{I}B^{II}D^{IV}X_{4}$ (2-1-1-4), of which there are over 40 representatives. Most of them crystallize in tetragonal structures (space group (SG) I-4 (kesterite) or I-42m (stannite)), which are derivatives of the sphalerite structure, or orthorhombic structures, space group $Pmn2_1$ or $Cmc2_1$, which are superstructures of wurtzite [1-6]. Additionally, 2-1-1-4 compounds form in the case of $A^{I} = \text{Li}$ (Li₂CdGe(Sn)S₄ [7], Li₂CdGe(Sn)Se₄ [8], SG *Pmn*2₁). Only two such compounds are known for $B^{II} = Pb$, Cu_2PbSiS_4 (SG $P3_221$) [9] and Ag₂PbGeS₄ (SG Ama2) [10], whereas almost all possible variants are formed with $B^{II} = Mn$, Fe, Co, Ni (SG I-42m and $Pmn2_1$) [11-13]. The noncentrosymmetricity of the structures makes the compounds promising materials for non-linear optics. The non-linear optical parameters have been most thoroughly studied for lithium-containing compounds, which exhibit a high laser damage threshold (e.g. $0.7 \text{ GW} \cdot \text{cm}^{-2}$ for Li₂CdGeSe₄ [8]). Compounds of this type are also of interest in photovoltaics, as the absorbing layer for thin-film solar cells [14,15]. The efficiency using kesterites Cu₂ZnSnS_xSe_{4-x} reaches 12.6% [15]. Recent papers [16,17] report that some representatives of this composition have quite promising thermoelectric parameters. For instance, the thermoelectric quality coefficient (*ZT*) of $Cu_2CdSnSe_4$ is 0.71 at 685 K [13], and that of $Cu_2HgSnSe_2Te_2$ (the $Cu_2HgSnSe_4$ – $Cu_2HgSnTe_4$ system) is 0.6 at 575 K [17].

The systems where $A^{1} = Tl$ are also promising for the search for new quaternary phases. We have previously studied the systems Tl_2S -PbS-SiS₂ [18], $Tl_2S-PbS-GeS_2$ [19], $Tl_2S(Se)-PbS(Se)-SnS(Se)_2$ [20], Tl₂Se-HgSe-Si(Sn)Se₂ [21], and Tl₂Se-HgSe-GeSe₂ [22]. The systems with $B^{II} = Pb$ feature the compounds Tl₂PbSi(Ge)S₄, which crystallize with monoclinic structures (SG $P2_1/a$) [18,19,23], and Tl_{0.5}Pb_{1.75}GeS₄, which crystallizes in the cubic space group *I*-43d [19]. For another group of $Tl_2PbSi(Ge)_3S_8$ compounds, the crystal structure is not yet known. Two series of compounds were found in the mercuryselenium-containing and systems. 2-1-1-4 $(Tl_2HgSi(Ge,Sn)Se_4)$, which crystallize in the tetragonal space group I-42m [21,22], and 2-1-2-6 (Tl₂HgSi(Ge)₂Se₆), the structure of which was not determined. Additionally, a series of tellurium-containing phases $Tl_2B^{II}D^{IV}Te_4$ ($B^{II} = Cd$, Hg, Mn; $D^{IV} = Ge, Sn$) that crystallize in space group *I*-42*m* are known [24].

Here we present the results of a study of the isothermal section of the $Tl_2S-HgS-SnS_2$ system at 520 K and the crystal structure of the new quaternary compound Tl_2HgSnS_4 . The quasi-binary systems that form the $Tl_2S-HgS-SnS_2$ system have been studied earlier [24-26]. The crystal structures of the ternary compounds formed in these systems are summarized in Table 1 [27-30].

Experimental

A series of alloys of 2 g mass were prepared for the investigation of the isothermal section of the quasiternary system at 520 K. They were synthesized from high-purity elements, Tl (99.99 wt.%), Sn (99.99 wt.%), and S (99.999 wt.%), and HgS (prepared from the elements, mercury 99.999 wt.%). Appropriate amounts of the starting materials were placed in quartz ampoules, which were evacuated to a residual pressure of 10^{-2} Pa and soldered. The samples were heated in a shaft-type furnace to 720 K at a rate of 30 K/h and kept throughout the day for maximum binding of elemental sulfur. At the second stage the samples were heated at a rate of 10-20 K/h to 1170 K. The melts were kept at this temperature for 6 h and then cooled to 520 K at 20 K/h. The alloys were annealed at this temperature for 250 h. The synthesis ended in quenching the alloys in air. The resulting samples were compact black ingots, which were then used for X-ray studies. X-ray powder diffraction (XRD) spectra were recorded on a DRON 4-13 diffractometer (CuK $_{\alpha}$ radiation). Structure refinements

were performed using the full-profile Rietveld method as included in the CSD software package [31].

Results and discussion

The isothermal section of the Tl₂S-HgS-SnS₂ system at 520 K was investigated by XRD on 40 alloys and is presented in Fig. 1. Only one quaternary compound was found in the system at this temperature; it is formed at the equimolar ratio of the components and is described by the formula Tl₂HgSnS₄. This quaternary phase, formed in the Tl₂SnS₃-HgS section, has a narrow homogeneity region. No solid solubility was found for the system components or the ternary compounds. Tl₂HgSnS₄ has two-phase equilibria with the ternary sulfides of thallium and tin, as well as with the binary components HgS and SnS₂. It is cut off from the third component (Tl₂S) by the two-phase equilibria Tl_4SnS_4 -HgS and Tl_4SnS_4 -Tl₂Hg₃S₄. These two-phase equilibria separate the concentration triangle of the quasi-ternary system into seven threephase regions.

Table 1 Melting point and type, and crystallographic parameters of the ternary compounds in the systems Tl_2S-HgS and Tl_2S-SnS_2 .

Compound	$T_{\rm m}$ (K)	Space group	Lattice parameters (Å)				Ref.
			а	b	С	β	Kel.
$Tl_2Hg_3S_4$	648 (i)	C2/c	11.493	6.6953	12.937	114.98°	[27]
$Tl_2Sn_2S_5$	733 (i)	C2/c	11.115	7.723	11.492	108.60°	[28]
Tl_2SnS_3	698 (k)	C2/m	23.03	3.834	7.379	94.07°	[29]
Tl_4SnS_4	738 (k)	$P2_{1}/c$	8.395	8.280	15.398	103.69°	[30]

k – congruent type of formation; i – incongruent type of formation.

Table 2 Crystallographic data for Tl₂HgSnS₄.

Compound	Tl ₂ HgSnS ₄		
Space group	I-42m		
a (Å)	7.8571(6)		
<i>c</i> (Å)	6.6989(7)		
Cell volume ($Å^3$)	413.5(1)		
Calculated density (g/cm^3)	6.876(2)		
Pearson code	<i>tI</i> 16		
Wyckoff sequence	icba		
Radiation and wavelength (Å)	CuK_{α} and 1.54185		
Diffractometer	Powder DRON 4-13		
Mode of refinement	Full profile		
Number of atom sites	4		
Number of free parameters	15		
2θ (°) and $\sin\theta/\lambda$ max (1/Å)	100.02 and 0.497		
R(intensity) and R(profile)	0.0602 and 0.1252		
Texture axis and parameter	[110] and 0.425(9)		

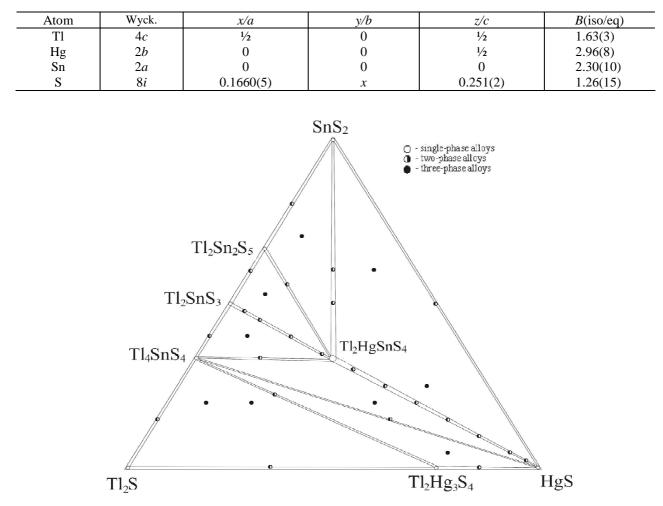


Table 3 Atomic coordinates and isotropic displacement parameters for Tl₂HgSnS₄.

Fig. 1 Isothermal section of the Tl₂S-HgS-SnS₂ system at 520 K.

It was found by powder diffraction that Tl₂HgSnS₄ crystallizes with tetragonal symmetry, noncentrosymmetric space group I-42m, unit cell parameters a = 7.8571(6) Å, c = 6.6989(7) Å. The quaternary compound found here is isostructural with the previously obtained Se- and Te-containing compounds of the same composition [21-23]. The crystallographic parameters of the compound are presented in Table 2, the atomic coordinates and isotropic displacement parameters are listed in Table 3. The starting model was the structure of the $Tl_2HgGeSe_4$ compound [23], and the atomic coordinates, isotropic displacement parameters and the texture parameter were refined by the Rietveld method (Fig. 2, Tables 2 and 3). The closest coordination surroundings of the Hg and Sn atoms are tetrahedra of sulfur atoms (Fig. 3). The Tl atoms have tetragonalantiprismatic surrounding of sulfur atoms, whereas the S atoms are surrounded by trigonal prisms of Tl, Hg and Sn atoms.

The structure of Tl_2HgSnS_4 may be presented as a packing of SnS_4^{4-} ($\delta_{Sn-S} = 2.491$ Å) tetrahedra with Tl^+ and Hg^{2+} cations in the closest surrounding (Fig. 4,

top-left). The Tl atoms are surrounded by six SnS_4^{4-} tetrahedra, the centers of which form an octahedron (Fig. 5), while the Hg atoms are located between two SnS_4^{4-} tetrahedra.

compound of analogous composition, Α Ag₂HgGeS₄ (oP16, 31) (Fig. 4) [32], was obtained in the closely related system Ag₂S-HgS-GeS₂. The second coordination surrounding (SCS) [33] of the GeS_4^{4-} anions has the shape of a rhombic dodecahedron, which indicates W-type (b.c.c.) packing of these anions. Regards the arrangement of the complex anions (Fig. 4), Tl_2HgSnS_4 is related to the ternary phase Tl₄SnS₄ [34], which has an analogous rhombododecahedral anion sublattice. This may indicate that Tl₂HgSnS₄ can be obtained by isovalent multiple substitution of one mercury atom for two thallium atoms in the structure of Tl_4SnS_4 $(Tl_4SnS_4 - 2Tl + Hg \rightarrow Tl_2HgSnS_4).$ isovalent multiple replacement Further of thallium atoms by B^{II} element atoms may be seen in the structure of $BaHgSnS_4$ [35] (Fig. 4), which has the same anion sub-lattice and thus the same type of SCS.

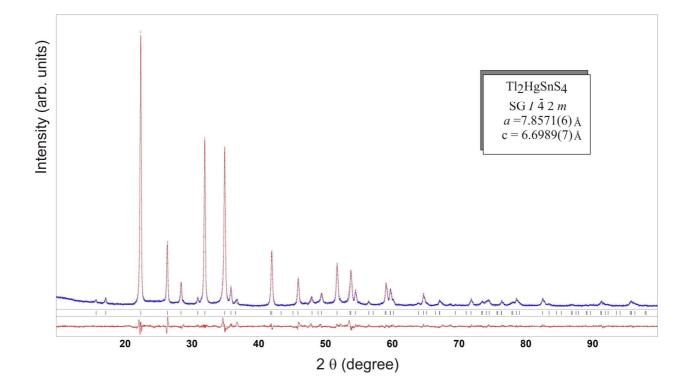


Fig. 2 Experimental (blue) and theoretical (red, top) diffraction patterns for Tl_2HgSnS_4 and their difference (red, bottom).

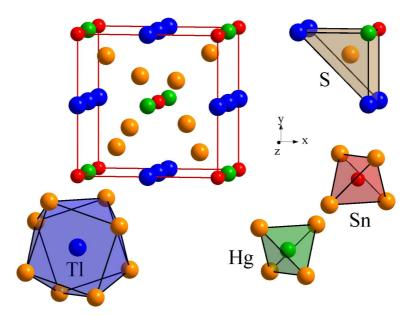


Fig. 3 Projection of the unit cell of Tl_2HgSnS_4 onto the xy plane and the coordination polyhedra of the atoms.

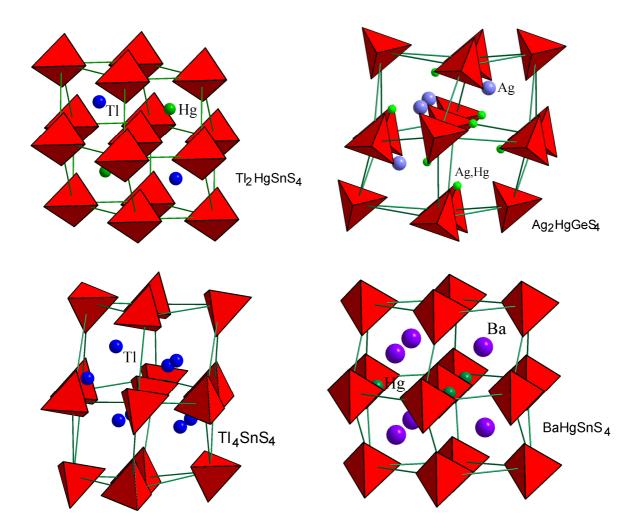


Fig. 4 First (metal atoms) and second (other complex anions) coordination surroundings of the SnS_4^{4-} (GeS₄⁴⁻) anions in the structures of Tl_2HgSnS_4 , Ag_2HgGeS_4 , Tl_4SnS_4 , and $BaHgSnS_4$.

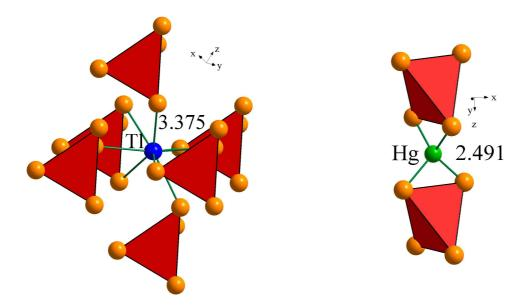


Fig. 5 Coordination surrounding of the Tl and Hg atoms by S atoms and by SnS_4^{4-} tetrahedra in the structure of Tl_2HgSnS_4 .

Conclusions

The isothermal section of the Tl₂S–HgS–SnS₂ system at 520 K was investigated by powder XRD. A new quaternary compound was found at the equimolar ratio of the binary components, which is described by the formula Tl₂HgSnS₄. It was found that the compound crystallizes in the non-centrosymmetric space group *I*-42*m* with the unit cell parameters a = 7.8571(6) Å, c = 6.6989(7) Å. The relationship to similar structures is discussed.

References

- O.V. Parasyuk, L.V. Piskach, Y.E. Romanyuk, I.D. Olekseyuk, V.I. Zaremba, V.I. Pekhnyo, *J. Alloys Compd.* 397 (2005) 85-94.
- [2] E. Parthé, K. Yvon, R.H. Deitch, *Acta Crystallogr. B* 25 (1969) 1164-1174.
- [3] P. Grima Gallardo, M. Quintero, A. Barreto, J. Ruiz, *Adv. Mater. Sci. Technol.* 1 (1998) 1-12.
- [4] O.V. Parasyuk, I.D. Olekseyuk, L.V. Piskach, J. Alloys Compd. 397 (2005) 169-172.
- [5] O.V. Parasyuk, Y.E. Romanyuk, I.D. Olekseyuk, J. Cryst. Growth 275 (2005) E150-E153.
- [6] Yu.K. Kabalov, T.L. Evstigneyeva, E.M. Spiridonov, *Kristallografiya* 43 (1998) 21-25.
- [7] J.W. Lekse, M.A. Moreau, K.L. McNerny, J. Yeon, P. Shiv Halasyamani, J.A. Aitken, *Inorg. Chem.* 48 (2009) 7516-7518.
- [8] J.-H. Zhang, D.J. Clark, A. Weiland, S.S. Stoyko, Y.S. Kim, J.I. Jang, J.A. Aitken, *Inorg. Chem. Front.* 4 (2017) 1472-1484.
- [9] I.D. Olekseyuk, L.V. Piskach, O.Ye. Zhbankov, O.V. Parasyuk, Yu.M. Kogut, J. Alloys Compd. 399 (2005) 149-154.
- [10] Yu. Kogut, A. Fedorchuk, O. Zhbankov, Y. Romanyuk, I. Kityk, L. Piskach, O. Parasyuk, J. Alloys Compd. 509 (2011) 4264-4267.
- [11] M. Quintero, A. Barreto, P. Grima, R. Tovar, E. Quintero, G. Sanchez Porras, J. Ruiz, J.C. Woolley, G. Lamarche, A.-M. Lamarche, *Mater. Res. Bull.* 34 (1999) 2263-2270.
- [12] M. Quintero, J. Marquina, E. Quintero, E. Moreno, S. Alvarez, C. Rincon, P. Grima, P. Bocaranda, D. Rivero, J.A. Henao, M.A. Macıas, *Rev. Mex. Fis.* 60 (2014) 168-175.
- [13] M. Quintero, E. Quintero, E. Moreno, P. Grima-Gallardo, J. Marquina, S. Alvarez, C. Rincón, D. Rivero, M. Morocoima, J.A. Henao, M.A. Macías, J.M. Briceño, N. Rodríguez, *Rev. Latinoam. Metal. Mater.* 37 (2017) 1-8.
- [14] S. Chen, X.G. Gong, A. Walsh, S.H. Wei, Appl. Phys. Lett. 94 (2009) 041903.

- [15] W. Wang, M.T. Winkler, O. Gunawan, T. Gokmen, T.K. Todorov, Y. Zhu, D.B. Mitzi, *Adv. Energy Mater.* 4 (2014) 1301465.
- [16] M. Ibáñez, D. Cadavid, R. Zamani, N. García-Castelló, V. Izquierdo-Roca, W. Li, A. Fairbrother, J.D. Prades, A. Shavel, J. Arbiol, A. Pérez-Rodríguez, J.R. Morante, A. Cabot, *Chem. Mater.* 24 (2012) 562-570.
- [17] J. Navrátil, V. Kucek, T. Plecháček, E. Černošková, F. Laufek, Č. Drašar, P. Knotek, J. Electron. Mater. 43 (2014) 3719-3725.
- [18] M.Y. Mozolyuk, L.V. Piskach, A.O. Fedorchuk, I.D. Olekseyuk, O.V. Parasyuk, O.Y. Khyzhun, *Mater. Chem. Phys.* 195 (2017) 132-142.
- [19] M.Yu. Mozolyuk, L.V. Piskach, A.O. Fedorchuk, I.D. Olekseyuk, O.V. Parasyuk, *Chem. Met. Alloys* 5 (2012) 37-41.
- [20] I.D. Olekseyuk, M.Yu. Mozolyuk, L.V. Piskach, O.V. Parasyuk, *Nauk. Visn. Volyn. Nats. Univ.*, *Khim. Nauky* 14 (2011) 40-45.
- [21] M.Yu. Mozolyuk, L.V. Piskach, A.O. Fedorchuk, I.D. Olekseyuk, O.V. Parasyuk, *Mater. Res. Bull.* 47 (2012) 3830-3834.
- [22] M.Yu. Mozolyuk, L.V. Piskach, A.O. Fedorchuk, I.D. Olekseyuk, O.V. Parasyuk, *Chem. Met. Alloys* 6 (2013) 55-62.
- [23] G. Eulenberger, Z. Naturforsch. B 35 (1980) 335-339.
- [24] M.A. McGuire, Th.J. Scheidemantel, J.V. Badding, F.J. DiSalvo, *Chem. Mater.* 17 (2005) 6186-6191.
- [25] A.A. Kuliev, M.M. Asadov, R.A. Kuliev, M.B. Babanly, *Zh. Neorg. Khim.* 23 (1978) 854-856.
- [26] A. Ajavon, R. Eholie, Y. Piffard, M. Tornoux, *Rev. Chim. Miner.* 20 (1983) 421-425.
- [27] S. Johnsen, S.C. Peter, S.L. Nguyen, J.-H. Song,
 H. Jin, A.J. Freeman, M.G. Kanatzidis, *Chem. Mater.* 23 (2011) 4375-4383.
- [28] G. Eulenberger, Z. Naturforsch. B 36 (1981) 687–690.
- [29] K.O. Klepp, *Monatsh. Chem.* 115 (1984) 1133-1142.
- [30] K.O. Klepp, Z. Naturforsch. B 39 (1984) 705-712.
- [31] L. Akselrud, Yu. Grin, J. Appl. Crystallogr. 47 (2014) 803-805.
- [32] O.V. Parasyuk, L.D. Gulay, L.V. Piskach, O.P. Gagalovska, J. Alloys Compd. 336 (2002) 213-217.
- [33] A.O. Fedorchuk, O.V. Parasyuk, I.V. Kityk, *Mater. Chem. Phys.* 139 (2013) 92-99.
- [34] Y. Piffard, M. Tournoux, A.L. Ajavon, R. Eholié, *Rev. Chim. Miner.* 21 (1984) 21-27.
- [35] C.L. Teske, Z. Naturforsch. B 35 (1980) 7-11.