

UDC 338.45:621.311 doi: 10.15330/jpnu.5.3-4.33-43

STRATEGIC ANALYSIS OF THE DEVELOPMENT OF RENEWABLE ENERGETICS IN THE WORLD AND IN UKRAINE

VALENTYNA YAKUBIV, IRYNA BORYSHKEVYCH

Abstract. The article analyses tendencies in changes in power supply volumes in world countries for the last years. We identified tendencies in changes of power supply volumes in the context of different sources of its production. We studied the tendencies of development of renewable energetics in the world and in Ukraine. We based the potential of the development of renewable energetics in the world and in Ukraine. We conducted complex analysis of strategic perspectives of the development of renewable energetics in Ukraine on the basis of PEST-analysis. We also based the main trends of strategic changes in the industry in the framework of the most powerful external factors of influence the development of renewable energetics. We offered the complex of strategic measures within the limits of the most influential environmental factors within PEST-analysis.

Keywords: renewable energetics, strategic analysis, PEST-analysis, external factors, renewable sources of energy.

1. INTRODUCTION

European integration processes taking place in Ukraine presuppose the necessity of changes at different levels. In order to achieve expected positive results of European integration for Ukraine it is very important to adjust and participate in main economy-wide and social transformations that take place in European Union countries. In terms of that on the background of worldwide tendencies in changing power balance EU countries are developing quite rapidly. Quick pace of exhaustibility of world oil and gas supplies forces EU countries to develop renewable energetics. It is very important for Ukraine nowadays to establish active development of energy branch within the framework of world and European tendencies.

Renewable energetics is an important strategic niche of national economics of Ukraine able to affect energy security of the country, create new workplaces and ensure the growth of economic potential in general. Besides it plays an important role in development of gross domestic product. While investigating present state of the development of renewable energetics in Ukraine it is worth mentioning that this branch should be considered in the context of open system of cooperation with external factors. Under these conditions the enterprises associated with power generation with the aid of renewable sources should apply optimal, up-to-date management methods with the aim of their further adjustment to all external factors that are constantly changing. That is why it is necessary to conduct complex strategic analysis of the perspectives of the development in order to evaluate present state of the development of renewable energetics and forecast actions crucial for its further effective development.

Nowadays the perspectives and problems of the development of renewable energetics are studied by a lot of scholars as in the context of technological innovations for the development of this branch [1, 2, 3], so as in the context of investigation economic and management preconditions of the establishment of renewable energetics [4, 5, 6, 7, 8]. At the same time strategic prerequisites of the development of the given branch have not been studied sufficiently, in particular external factors of influence the establishment perspectives of renewable energetics.

2. RESULTS

Rapid growth of world economics is accompanied by the increase of power consumption. Thus, according to the data from BP Statistical Review of World Energy power consumption has gone up for the last 10 years by 1922.8 Mtoe; the average power consumption volume increases annually by 1.0-1.9 %. Just in 2017 world oil consumption increased by 1.9 %, natural gas – by 0.4 %, coal – by 1.8 %, nuclear fuel – by 1.6 % [9].

According to the data from analytical sources world reserves of explored exhaustible energy sources will deplete in 40 years, the unexplored – in 10 - 50 years at current power consumption pace. It is obvious that these negative tendencies forced developed world countries to intensify the development of energetics from renewable sources.

Within the last decade the renewable energetics has grown up in the world. Thus, in 2017 world amount of Total Primary Energy Supply (TPES) was 13.700 Mtoe (Figure 1).

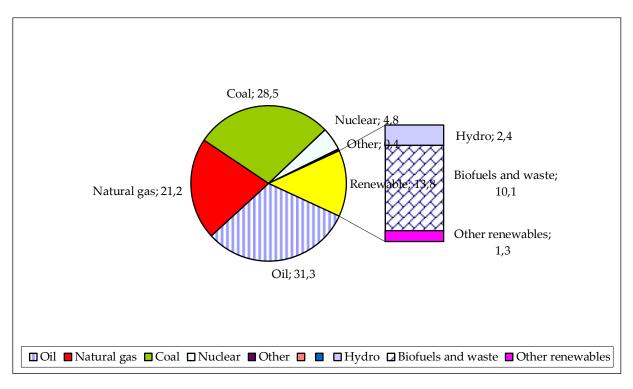


Fig. 1. Fuel shares in world total primary energy supply. *Source: [10].

Figure 1 describes that 13.8%, or 1.894 Mtoe, was produced from renewable energy sources. The main components of renewable resources are: biofuels and waste, geothermal and wind resources (Figure 2). Since 1990, renewable energy sources have grown at an average annual rate of 2.2%, which is slightly higher than the growth rate of world TPES, 1.9% [10].

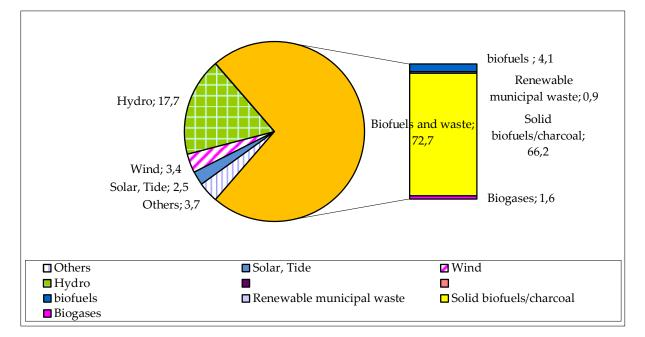


Fig. 2. Product shares in world renewable energy supply. *Source: [10].

During 1990 – 2017, renewable energy sources have grown at an average annual rate of 2.2%, which is slightly higher than the growth rate of world TPES, it is – 1.9%. The quickest growth rates of power generation from renewable sources was in the branch of solar energy, where production volumes has grown up by 46.2 % for 15 years, wind energy – by 24.3 %, and bioenergetics – by 13.2%.

While investigating the tendencies of development of renewable energetics in different world countries striking difference in tendencies and pace. Thus, there has been sustained tendency within the last years to active growth of the development of renewable energetics in the countries that are members of Organization for Economic Cooperation and Development (OECD). 34 countries are the members of OECD, namely: most European Union countries, the USA, Australia, Switzerland, Norway, South Korea, Japan and some others. These are developed countries with high human development index. At the same time we observe the growth of the gap between these countries and other countries in terms of energy production from renewable sources.

Ukraine has intensified power production processes from renewable sources for the last several years. Thus, within the period of 2015-2018 the capacity of renewable energetics objects (without taking into account temporarily occupied territory of AR Crimea), having "green" tariff has increased by 408 MW (from 967 MW to 1375 MW), among them put into operation [10]:

1) in 2015 – 30 MW of output;

2) in 2016 – 121 MW of output;

3) 2017 – 257 MW of output.

As of the end of 2017 Ukraine has 376 operating objects of renewable energetics that have "green" tariff, with total output of 1375 MW, among them [10]:

1) 193 SPS with total output of 742 MW;

2) 20 WPS with total output of 465 MW;

3) 136 SHPS with total output of 95 MW;

4) 6 power biomass stations with total output of 39 MW;

5) 21 biogas power stations with total output of 34 MW.

Just in 2017 the objects of renewable energetics that have "green" tariff produced 2096 mln kWh of electrical power, among them: – 974 mln kWh by wind power stations; by solar power stations – 715 mln kWh; small hydropower stations – 212 mln kWh; power biomass stations – 94 mln kWh (fig. 3).

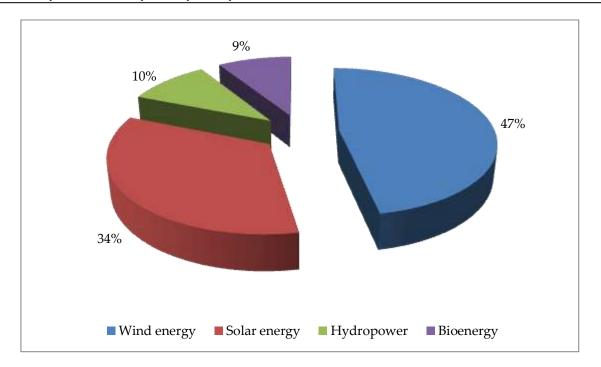


Fig. 3. Structure of production of renewable energetics in Ukraine in 2017. *Source: [11].

According to the data from Government agency on energy saving and power saving in Ukraine, Ukraine possesses considerable technically-achievable potential in production of energy sources from renewable sources of energy and alternative fuels that constitute over 98.0 mln t c.f. per year (table 1).

Directions of exploration of	Annual technically-achievable power potential		
renewable energy sources	bln kWh/year	mln t c.f./year	
Wind power engineering	79.8	28.0	
Solar power	38.2	6.0	
Small hydropower	8.6	3.0	
Bio-energetics	178	31.0	
Geothermal power	97.6	12.0	
Environmental power	146.3	18.0	
Overall volumes of substitution of conventional energy sources	548.5	98.0	

Tab. 1. Power potential from renewable sources in Ukraine. *Source: [12].

Taking into account the presence of positive tendencies in the development of renewable energetics in Ukraine and the potential of increase the volumes of this kind of production it is very important to investigate key factors that influence this process as from beneficial side so as from the negative one. That is why make reference to strategic analysis of internal factors that influence the prospects of the development of renewable energetics in Ukraine.

According to the statement of T. I. Dyoloh "strategic analysis – is the analysis of complex and dynamic set of factors that if generalized could be divided into inner primary and secondary, external basic, external immediate factors that in their complex unity influence the efficiency of the activities of an enterprise" [13, p. 47].

L. V. Nosonova defines strategic analysis as "the investigation of positive and negative factors that affect or may affect economic conditions of an enterprise in the future" [14, p. 548].

In terms of strategic analysis the evaluation of external and internal environment is conducted. External environment – is a set of political, economic, social, cultural, ethnical factors and the distinctions of its interconnection with partners, competitors, consumers, government bodies, mass media etc. The environment may not be affected by an enterprise or may be slightly affected. The internal environment, on the contrary is under immediate influence of the management of an enterprise.

Economics literature differentiates several tools of strategic analysis: PEST-analysis (the analysis of four groups of factors of macro environment: political, economic, socio-cultural and technological), SWOT-analysis (the analysis of weak and strong sides, possibilities and threats), strategic groups map (diagramed representation of the competition in the brunch), GE/McKinsey matrix (matrix "Attractiveness in the brunch / Position in competition"), Shell/DPM matrix (matrix of direct policy), PIMS-analysis (the analysis of the effect of market strategy on income) etc.

In order to analyze the key factors of external environment the world practice uses the technology of PEST-analysis. PEST-analysis (sometimes marked as – STEP) – is one of the tools of strategic analysis meant for defining political (P – political: governmental stability, law-making and market regulations, fiscal policy, labor law), economical (E – economical: product design, interest rates, inflation rates, unemployment rate, salary rate, prices for energy sources and other production factors), social (S – social-cultural: demographic tendencies, consumer habits, lifestyle, income distribution, education system) and technological (T – technological: state and private investments into innovations and development, patent protection, technologies transmission rates) environmental aspects that influence the activities of enterprises [15, p. 142]. Each several factor is beyond the limits of direct control of the organization. While making an analysis it is necessary to define the factors that have the most effect on an enterprise and estimate them. Thus, external possibilities can be found that the enterprise should use and probable threats that should be avoided.

While conducting PEST-analysis one should remember that:

1) the analysis of strategic factors of each element should be systematic enough as in life all the components are interconnected;

2) the activities of any enterprise in external environment also depend on its own set of basic factors that influence its development the most.

The process of PEST-analysis can be conventionally divided into several stages:

1) defining factors for analysis that may affect sales and income of an enterprise in prospect of 3-5 years;

2) the estimating of the probability of factor change;

3) defining the level of factor;

4) defining windowed estimate of real weight of factors;

5) making-up summary table of PEST-analysis;

6) making-up final table of PEST-analysis.

Every next stage is closely connected to the previous one and complements it.

In order to estimate the probability of emerging factors of PEST-analysis and defining their level the experts in renewable energetics have been questioned as well as the scholars that investigate the problems of the development of this brunch.

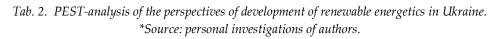
System analysis of external environment factors of renewable energetics in Ukraine, their incidence and expert evaluation of the probability of factor change are generalized in table 2.

		Factors description	Success rate (amounting to = 1)	Incidence (from 1 to 5, where1 – minimum success rate, 5 – maximum)	Windowed estimate
1	2	3	4	5	6
	1.	Stability of political power and present government	0.06	4	0.24

38 Valentyna Yakubiv, Iryna Boryshkevych

		· · · · · · · · · · · · · · · · · · ·			
	2.	Positive changes in law in terms of regulations of the activities of an enterprise in renewable energetics branch	0.1	5	0.5
	3.	Positive changes in environmental protection legislation	0.09	4	0.36
	4.	Positive changes in competition and labor legislation	0.09	3	0.27
	5.	Positive changes in branch production tools legislation	0.07	4	0.28
Political	6.	State support intensification of renewable energetics branch	0.2	5	1.0
Pol	7.	Qualitative and quantitative limitations on export-import of energy (customs system reorganization)	0.07	4	0.28
	8.	Taxation policy reorganization (tariffs relief and the increase of benefits)	0.07	5	0.35
	9.	Elimination of red tape obstacles in doing business	0.1	4	0.4
	10.	Termination of military situation in the country	0.15	5	0.75
		The incidence of political factors	1.0	X	4.43
	1.	Business climate improvement in the country	0.12	5	0.6
	2.	Activation of entrepreneur cooperation with foreign partners	0.11	4	0.44
	3.	The growth of investment attractiveness of the country	0.07	4	0.28
	4.	The growth of investment attractiveness of the brunch	0.12	5	0.6
mical	5.	Strengthening of competitive positions and pressure reduction from the competitors side	0.09	5	0.45
Economic	6.	Stabilization of main currencies exchange rate	0.08	4	0.32
	7.	Banning inflation processes which complicate exchange of commodities with foreign partners	0.07	4	0.28
	8.	Reduction of interest rates on credits in national currency	0.06	3	0.18
	9.	The increase of investments attraction volumes to power engineering branch	0.13	5	0.65
	10.	Strengthening of export-import operations with European countries	0.15	4	0.6
		The incidence of economic factors	1.0	Х	4.4
	1.	Improvement of population income rate (purchasing power)	0.1	4	0.4
ltural	2.	Increase in population growth, increase in energy demand	0.1	3	0.3
Socio-cultural	3.	Relaxation of migration processes, namely migration of high qualified personnel	0.08	5	0.4

				1	[]
	4.	Severization of requirements to energy market	0.2	4	0.8
	5.	Growth of public attention to the renewable sources development	0.19	4	0.76
	6.	Presence of powerful human and scientific resources for the development of renewable energetics	0.16	5	0.8
	7.	Positive changes of lifestyle and power supply of population	0.17	4	0.68
		The incidence of socio-cultural factors	1.0	X	4.14
	1.	Presence of technical and technological production capacities	0.25	5	1.25
gical	2.	Presence of inventions, patents for innovative designs	0.1	3	0.3
Technological	3.	Activation of the development of high- technology production	0.2	4	0.8
Tecl	4.	Activation of scientific-technological parks operation	0.25	4	1.0
	5.	Development of scientific investigations and technical designs	0.2	5	1.0
		The incidence of technological factors	1.0	X	4.35



The conducted analysis showed that the perspectives of the development of renewable energetics in Ukraine principally depend on political factors (influence coefficient 4.4). Technological and sociocultural factors play somewhat less part (influence coefficients 4.35 and 4.14 respectively).

Let us summarize the most valuable factors according to the descending rating into summary table (table 3).

Factors		Factors	
Political factors	Impact	Economic factors	Impact
State support intensification of renewable energetics brunch	1.0	The increase of investments attraction volume to power engineering branch	0.65
Termination of military situation in the country	0.75	The improvement of business climate in the country	0.6
Positive changes in legislation in terms of regulation of the activities of enterprises in renewable energetics branch	0,5	The increase of investments attraction of the branch	0.6
Elimination of red tape obstacles in doing business	0.4	Strengthening of export-import operations with European countries	0.6
Positive changes in environmental protection legislation	0.36	Strengthening of competitive positions and pressure reduction from the competitors side	0.45
Social-cultural factors		Technological factors	
Severization of requirements to energy market	0.8	Presence of technical and technological production capacities	1.25
Presence of powerful human and scientific resources for the development of renewable energetics	0.8	Activation of scientific-technological parks operation	1.0

Growth of public attention to the	0.76	Development of scientific investigations	1.0	
renewable sources development	0.70	and technical designs	1.0	
Positive changes of lifestyle and	0.68	Activation of the development of high-	0.8	
power supply of population	0.00	technology production	0.0	
Improvement of population income	0.4	Presence of inventions, patents for	0.2	
rate (purchasing power)	0.4	innovative designs	0.3	

Tab. 3. Summary table of PEST-analysis of the development of renewable energetics in Ukraine.*Source: personal investigations of authors.

Final step of the analysis is shaping all the calculations into matrix. All the factors are placed downwards according to their significance in the final PEST-analysis table (table 4).

Factors	Changes in brunch	Strategic actions			
Political factors					
State support intensification of renewable energetics branch	The increase of business profitability, expectable growth of the number of enterprises	Increase of production at the cost of different governmental programs and subventions			
Termination of military situation in the country	Stabilization of doing business, the increase of international cooperation	Finding international partners and international expansion			
Positive changes in legislation in terms of regulation of the activities of enterprises in renewable energetics branch	The increase of brunch profitability and the volumes of production	The increase of social responsibility level of enterprises (namely in terms of taxation), increase of wages			
Elimination of red tape obstacles in doing business	Business environment simplification for agricultural enterprises	Following rules of fair business			
Positive changes in environmental protection legislation	Better level of environmental protection	Construction and operation of sewage treatment plants, the development of high technologies, land erosion control			
	Economic factors				
The increase of investments attraction volumes to power engineering branch	The increase of production volumes and productive capacities	Concentrating attention to the quality, production of high quality goods			
Business climate improvement in the country	The increase of number of agricultural enterprises	Innovative development, attraction of domestic and foreign investments			
The increase of investments attraction volumes to power engineering branch	The increase of investments earnings into branch	Production quality upgrading, build-up competitive benefits in order to attract investments			
Strengthening of export-import operations with European countries	New possibilities for agricultural enterprises	Goods quality upgrading, design of a new program of product distribution			
Strengthening of competitive positions and pressure reduction from the competitors side	The development of "healthy" competition in the branch	Finding ways to consolidate positions in the branch			
Social-cultural factors					
Severization of requirements to energy market	The growth of amount of competitive enterprises	Upgrading products and service level, boosting			

		competitive positions
Presence of powerful human and scientific resources for the development of renewable energetics	The growth of number of competitive enterprises	Stimulating innovative activities
Growth of public attention to the renewable sources development	The increase of cost of energy production from alternative sources	Concentrating attention at cutting population costs at the expense of power production from alternative energy sources
Positive changes of lifestyle and power supply habits of population	Growth of attention to power production from alternative sources	Promoting public awareness as to the possibilities of power production from alternative sources
Improvement of population income rate (purchasing power)	Growth of branch profitability	Growth of companies output rate, variety growth
	Technological factors	
Presence of technical and technological production capacities	Increase of output capacities of the branch	The use of technical and technological capacities in order to obtain maximum possible production output
Activation of scientific- technological parks operation	Activation of innovative activities of the branch	Producing scientific-technical ideas to raise competitiveness of the enterprises
Development of scientific investigations and technical designs	Modernizing the branch	The use of "smart programs", modern IT-technologies
Activation of the development of high-technology production	Positive trends of the development of the branch	Upgrade of equipment, technological advancement of production
Presence of inventions, patents for innovative designs	Modernizing the branch	Design and implementation of innovations into production activities

*Tab. 4. Final PEST-analysis table of the perspectives if development of agricultural enterprises in Ivano-Frankivsk region. *Source: personal investigations of authors.*

The conducted PEST-analysis testifies different impact level of the factors analyzed at perspectives of the development of renewable energetics in Ukraine. The owners of this business and potential investors should foremost pay their attention at those factors that are the most influential ones. Thus, we have defined the changes that are taking place within the branch under the influence of different significant factors and outlined strategic measures to be taken by the enterprises of this branch.

3. CONCLUSION

Thus, the conducted investigation proves that the world power consumption volumes are constantly increasing, which is caused by quick pace of the growth of production capabilities of different branches. On the background of quick exhaustibility of natural resources available for power generation the present state is getting acute year after year. It forced world countries to develop energy production from renewable sources. The most dynamic pace of development of renewable energetics is observed in the countries belonging to Organization of Economic Development and Cooperation (OECD), but it is obvious that other less developed countries (incl. Ukraine) possess the prerequisites for development of this perspective branch. According to the results of conducted PEST-analysis it has been defined that Ukraine has favorable conditions for the development of power production from alternative energy sources, but there exist some obstacles on the way of activation of this process. We have offered a set of certain strategic measures in order to overcome the barrier of changes in the branch of renewable energetics in terms of the most influential strategic environmental factors.

REFERENCES

- Prokopiv V.V., Nykyruy L.I., Voznyak O.M., Dzundza B.S., Horichok I.V., Yavorskyi Ya.S., Matkivskyi O.M., Mazur T.M. The Thermoelectric Solar Generator. *Physics and Chemistry of Solid State*, 18 (3) (2017), 372–375. doi: 10.15330/pcss.18.3.372-375
- [2] Mamur H., Ahiska R. A review: Thermoelectric generators in renewable energy. *International Journal of Renewable Energy Research (IJRER)*, **4** (1) (2014), 128–136.
- [3] Liu W., Hu J., Zhang S., Deng M., Han C.G., Liu Y. New trends, strategies and opportunities in thermoelectric materials: a perspective. *Materials Today. Physics*, 1 (2017), 50–60. doi: 10.1016/j.mtphys.2017.06.001
- [4] Timmons D., Harris J.M., Roach B. *The Economics of Renewable Energy*. Global Development And Environment Institute, Tufts University, Medford, 2014.
- [5] Apergis N., Danuletiu D.C. Renewable energy and economic growth: Evidence from the sign of panel long-run causality. *International Journal of Energy Economics and Policy*, **4** (4) (2014), 578–587.
- [6] Jacobsson S., Bergek A., Finon D., Lauber V., Mitchell C., Toke D., Verbruggen A. EU renewable energy support policy: faith or facts? *Energy policy*, **37** (6) (2009), 2143–2146. doi: 10.1016/j.enpol.2009.02.043
- [7] Hurmak N., Yakubiv V. Efficiency of intermediary activity of agricultural enterprises: Methods and assessment indicators. *Bulgarian Journal of Agricultural Science*, 23 (5) (2017), 712–716.
- [8] Yakubiv V., Zhuk O., Prodanova I. Model of Region's balanced agricultural development using the biomass energy potential. *Economic Annals-XXI*, **3-4** (1) (2014), 86–89. Available at: http://soskin.info/userfiles/file/2014/3-4_2014/1/Yakubiv_Zhuk_Prodanova.pdf
- [9] BP Statistical Review of World Energy 2018. Available at: https://www.bp.com/content/dam/bp/en/corporate/pdf/energy-economics/statistical-review/bp-stats-review-2018-full-report.pdf
- [10] Renewables 2018 Global Status Report. Available at: http://www.ren21.net/wpcontent/uploads/2018/06/17-8652_GSR2018_FullReport_web_final_.pdf
- [11] Information on power and volumes of electricity production by renewable energy companies, which have a "green" tariff (as of December 31, 2014). Available at: http://saee.gov.ua/sites/default/files/IV%202017.pdf (in Ukrainian)
- [12] Potential of renewable energy sources in Ukraine. Available at: http://saee.gov.ua/uk/activity/vidnovlyuvana-enerhetyka/potentsial (in Ukrainian)
- [13] Dyolog T.I. Strategic analysis of enterprise environment. *Investytsiyi: praktyka ta dosvid*, **15** (2013), 46–48. Available at: http://nbuv.gov.ua/UJRN/ipd_2013_15_11 (in Ukrainian)
- [14] Nosonova L.V. Determination of the level of strategic potential of machine-building enterprises. *Economy and Society*, **9** (2017), 547–555. (in Ukrainian)
- [15] Koriniev V.L. Estimation and planning of financial activity of the enterprise. *Derzhava ta Rehiony. Seriya: Ekonomika ta Pidpryyemnytstvo*, **4** (2011), 142–146. (in Ukrainian)
- [16] Wisz G., Nykyruy L., Yakubiv V., Hryhoruk I., Yavorskyi R. Impact of advanced research on development of renewable energy policy: Case of Ukraine (review). *IJRER*, 8 (4) (2018), 2567–2584. Available at: https://www.ijrer.org/ijrer/index.php/ijrer/article/view/8688

Address: Valentyna Yakubiv, Iryna Boryshkevych, Vasyl Stefanyk Precarpathian National University, 57, Shevchenko Str., Ivano-Frankivsk, 76018, Ukraine.

E-mail: yakubiv.valentyna@gmail.com, ira.boryshkevych@gmail.com Received: 07.08.2018; revised: 18.12.2018.

Якубів Валентина, Боришкевич Ірина. Стратегічний аналіз перспектив розвитку відновлювальної енергетики в світі та в Україні. *Журнал Прикарпатського університету імені Василя Стефаника*, **5** (3-4) (2018), 33–43.

У статті проаналізовано тенденції змін в обсягах споживання енергії в країнах світу за останні роки. Встановлено тенденції змін в обсягах споживання енергії в розрізі різних джерел її виробництва. Досліджено тенденції розвитку відновлювальної енергетики в світі та в Україні. Обгрунтовано потенціал розвитку відновлювальної енергетики в Україні. Проведено комплексний аналіз стратегічних перспектив розвитку відновлювальної енергетики в Україні на основі застосування методу PEST-аналізу. Обгрунтовано основні тенденції стратегічних змін в галузі в межах найбільш впливових зовнішніх факторів впливу на розвиток відновлювальної енергетики. Запропоновано комплекс стратегічних дій в межах найбільш впливових факторів зовнішнього середовица в межах PEST-аналізу.

Ключові слова: відновлювальна енергетика, стратегічний аналіз, PEST-аналіз, зовнішні фактори, відновлювальні джерела енергії.